FOUR

WEST SACRAMENTO, CALIFORNIA







Plan 2E Plan 2 Plan 2E Elevation A



Plan 1E Plan 1E Plan 1 Elevation B



Plan 1E

Plan 1

Plan 1E

Elevation A

FOUR

DESIGN

BSBDESIGN.COM

West Sacramento, California



Conceptual streetscapes

Plan Type	QTY	%
Plan 1		
Front Load	2	2%
Rear Load	9	8%
Plan 1E		
Front Load	0	0%
Rear Load	16	15%
Plan 2		
Front Load	6	6%
Rear Load	25	24%
Plan 2E		
Front Load	9	8%
Rear Load	39	37%
Total	106	100%

GARDEN

PLAN MATRIX

BLACKPINE

COMMUNITIES

Sacramento, CA



DOG PARK

	LOWER	MAIN FLOOR	UPPER FLOOR	TOTAL LIVING	ROOF DECK	GARAGE	TOTAL
PLAN 1							
ELEVATION A/B	293	604	559	1456	0	266	1722
PLAN 1E							
ELEVATION A/B	347	604	560	1511	0	266	1777
PLAN 2		7					
ELEVATION A/B	293	865	777	1935	0	500	2435
ROOF DECK OPT.	293	865	783	1941	744	500	3185
PLAN 2E		.)			1		
ELEVATION A/B	347	865	777	1989	0	500	2489
ROOF DECK OPT.	293	865	780	1938	744	500	3182

PROJECT INFORMATION

Four40 West WEST SACRAMENTO, CA 95823 LOCATION: SINGLE FAMILY DETACHED

OCCUPANCY GROUP:

R-3 / U

TYPE OF CONSTRUCTION: TYPE V-B

PROJECT TEAM

LOCAL JURISDICTION

CITY OF SACRAMENTO 1110 W. CAPITOL AVE, #2 WEST SACRAMENTO, CA 95691

916.617.4683

BLACKPINE COMMUNITIES 8880 CAL CENTER DR, STE 350 SACRAMENTO, CA 95826

916.541.1379

OWNER:

APPLICANT:

BLACKPINE 440 WEST, LLC 8880 CAL CENTER DR, STE 350 SACRAMENTO, CA 95826

916.497.0900

BSB DESIGN, INC. ARCHITECT:

11211 GOLD COUNTRY BLVD, SUITE 10 GOLD RIVER, CA 95670

916.941.0990

CIVIL:

BURRELL CONSULTING GROUP 1001 ENTERPRISE WAY, #100 ROSEVILLE, CA 95678

916.999.9157

LANDSCAPE:

FUHRMAN LEAMY LAND GROUP 2140 PROFESSIONAL DR., #115 ROSEVILLE, CA 95661

916.783.5263

SHEET INDEX

COVER SHEET, CONCEPTUAL STREETSCAPES SITE PLAN, SHEET INDEX, VICINITY MAP

PLAN 1 FLOOR PLANS

PLAN 1 ELEVATIONS

PLAN 1 - FRONT LOAD GARAGE OPTION

PLAN 1E FLOOR PLANS PLAN 1E ELEVATIONS

PLAN 2 FLOOR PLANS PLAN 2 ELEVATIONS

PLAN 2 FRONT LOAD GARAGE OPTION PLAN 2 ROOF DECK OPTION -ELEVATION A

PLAN 2 ROOF DECK OPTION -ELEVATION B PLAN 2E FLOOR PLANS A4.1

PLAN 2E ELEVATIONS

PLAN 2E FRONT LOAD GARAGE OPTION

PLAN 2E ROOF DECK OPTION -ELEVATION A

PLAN 2E ROOF DECK OPTION -ELEVATION B

Conceptual Lot Fit



A0.2

DESIGN


BSBDESIGN.COM

SCALE: I"=40'-0" (22x34) I"=80'-0" (IIxI7)




Plan 2E Plan 2 Plan 2E Elevation B










5 BRICK ACCENT - 2

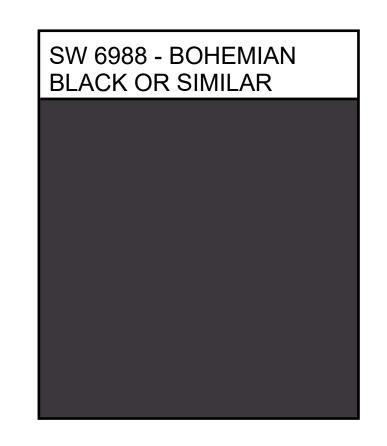


TRUSTILE -

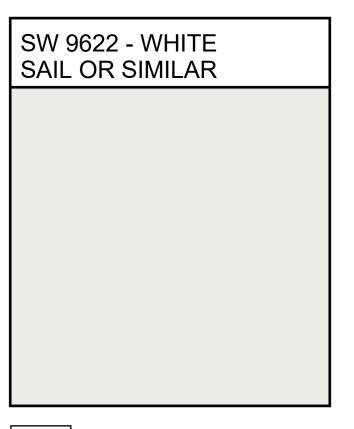
7 ENTRY DOORS VARYING COLORS

TMIR4000


4 BRICK ACCENT - 1



3 SIDING/TRIM ACCENT - 2 HARDIE PANEL



2 SIDING ACCENT - 1 HARDIE PANEL



1 STUCCO WALL - MAIN

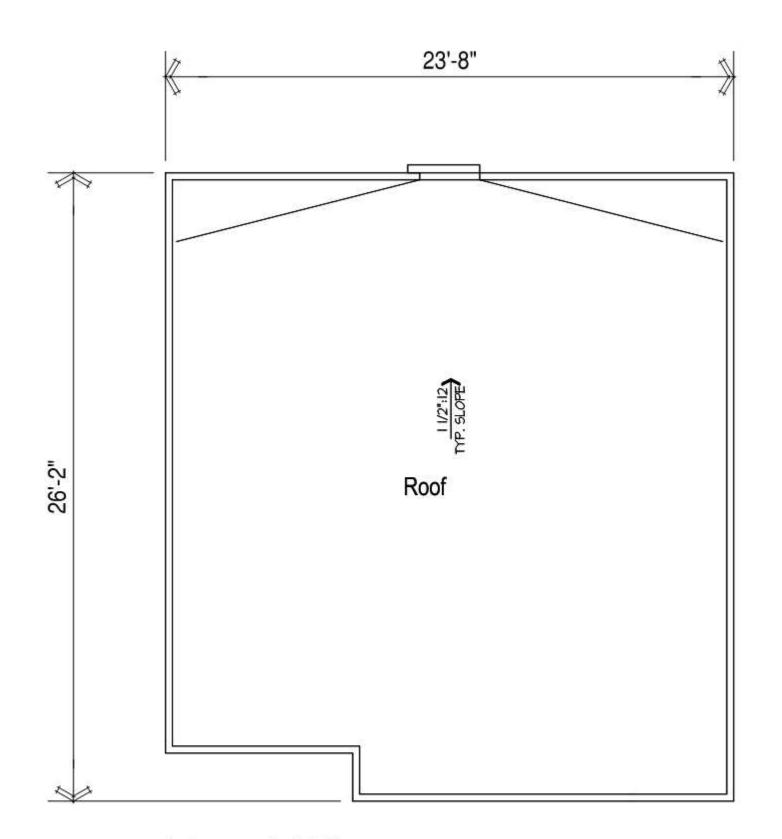


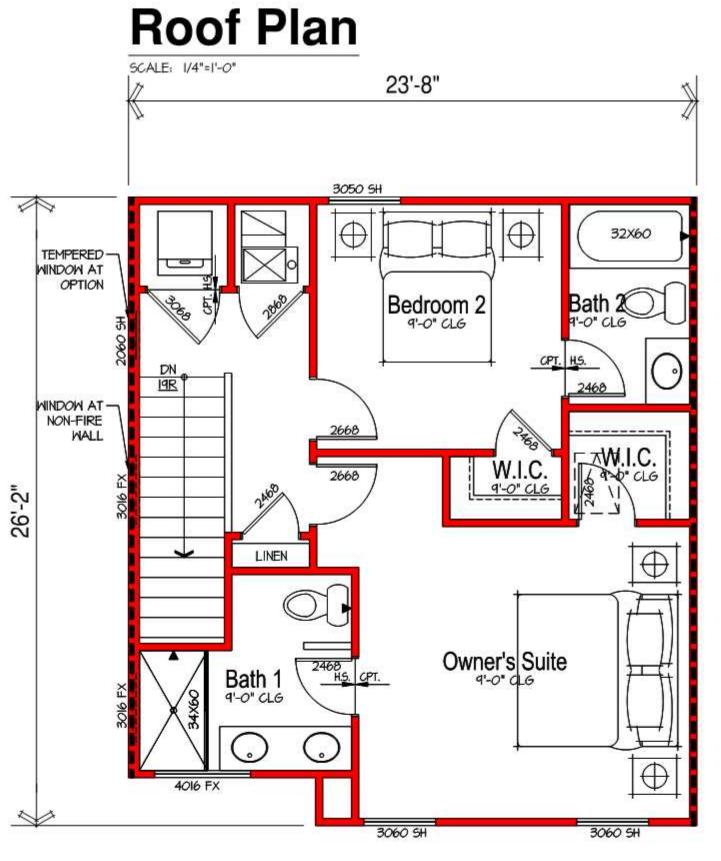
Material and Color Board



West Sacramento, California





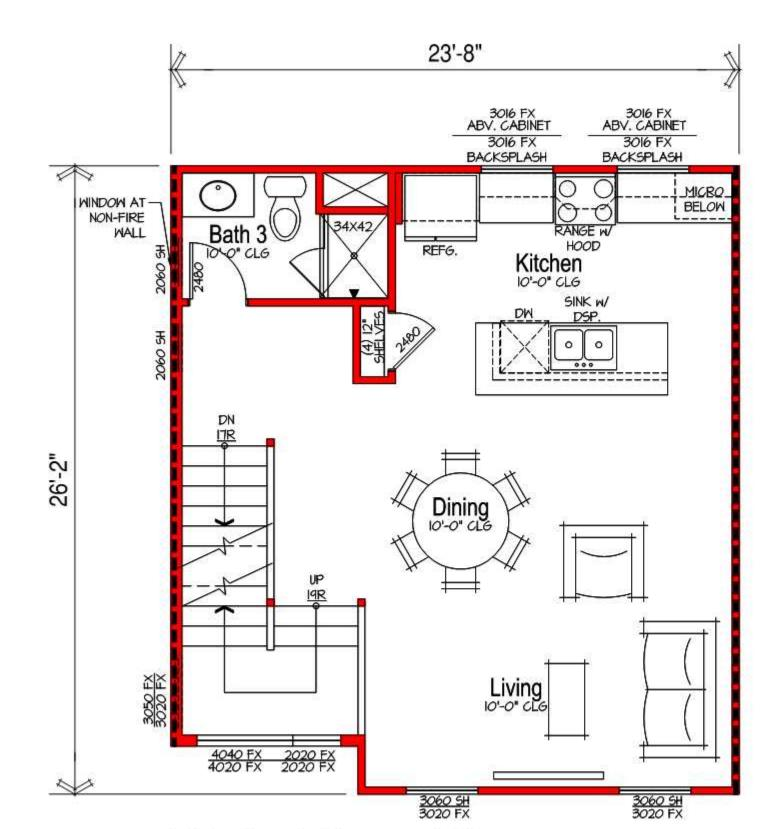


Upper Floor Plan

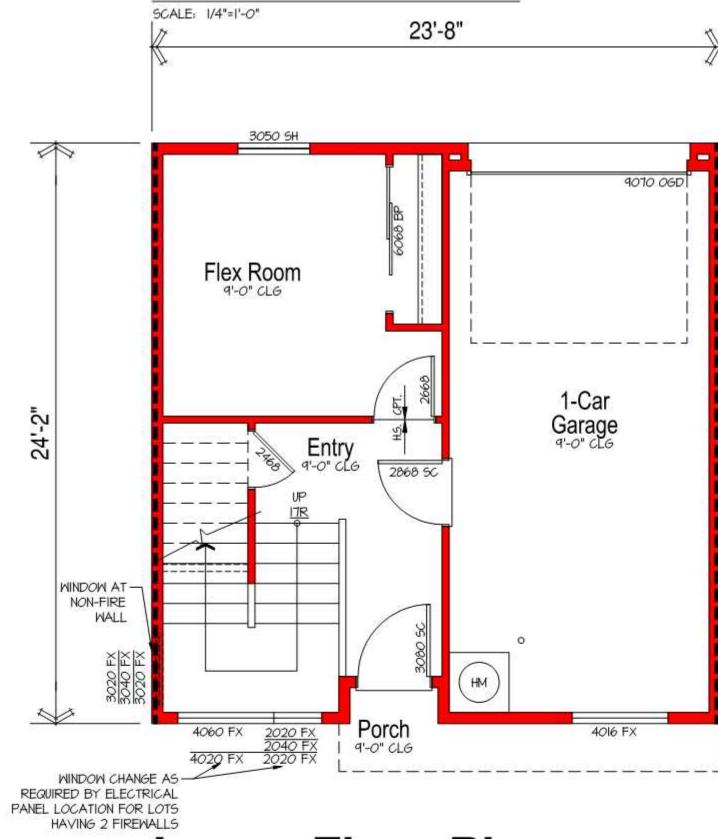
BLACKPINE

communities Sacramento, CA Plan 1

floor plan Scale: 1/4" = 1'-0"



Main Floor Plan



Lower Floor Plan

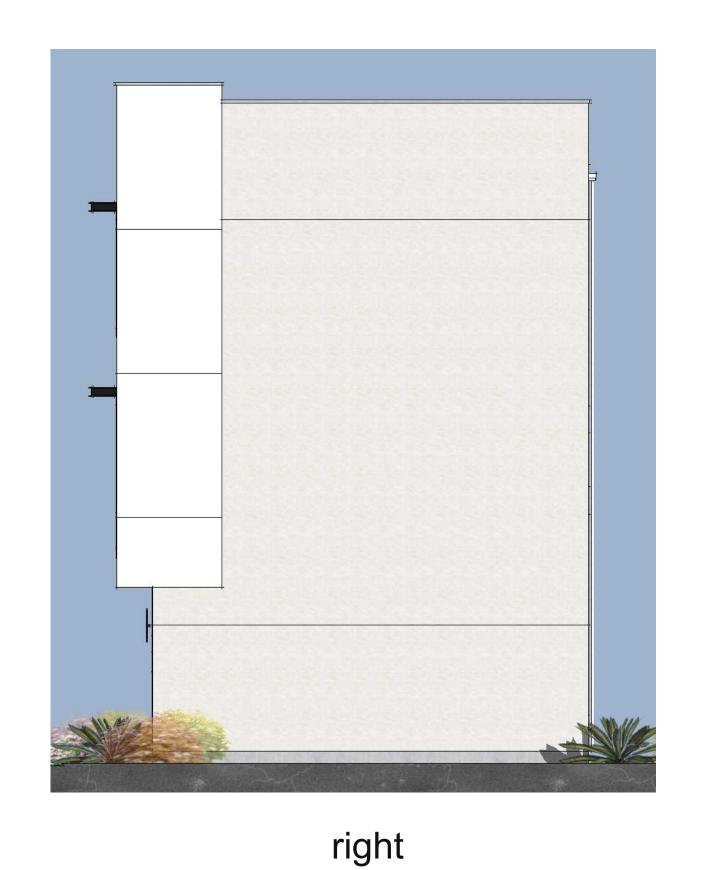
SQUARE FOOTAGES

FIRST FLOOR LIVING 293
SECOND FLOOR LIVING 604
THIRD FLOOR LIVING 559
TOTAL LIVING 1456
GARAGE 266

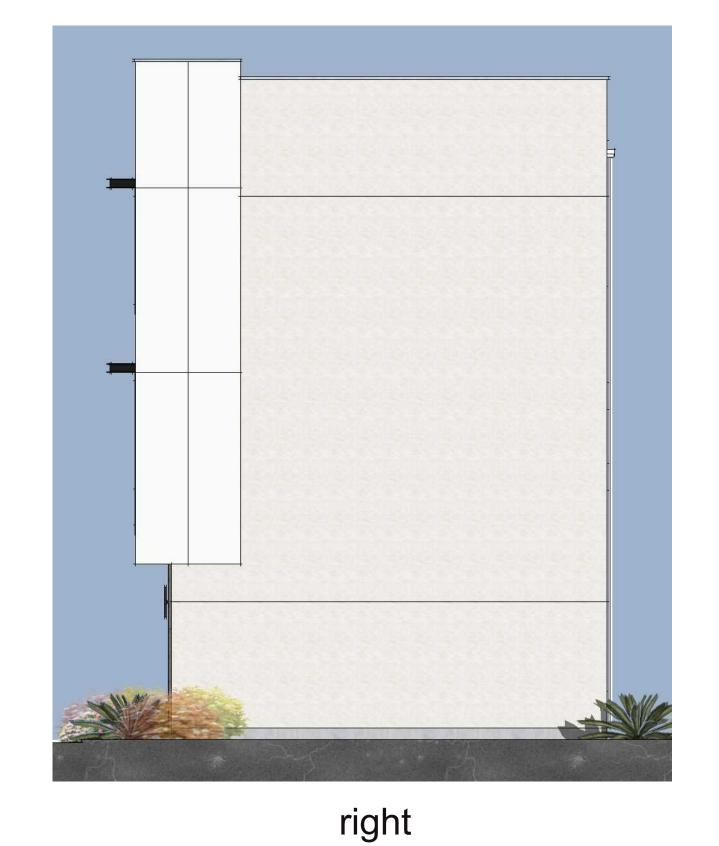
FOUR 40 NEST

West Sacramento, California




















style B

Plan 1

left style A

FOUR

40
WEST

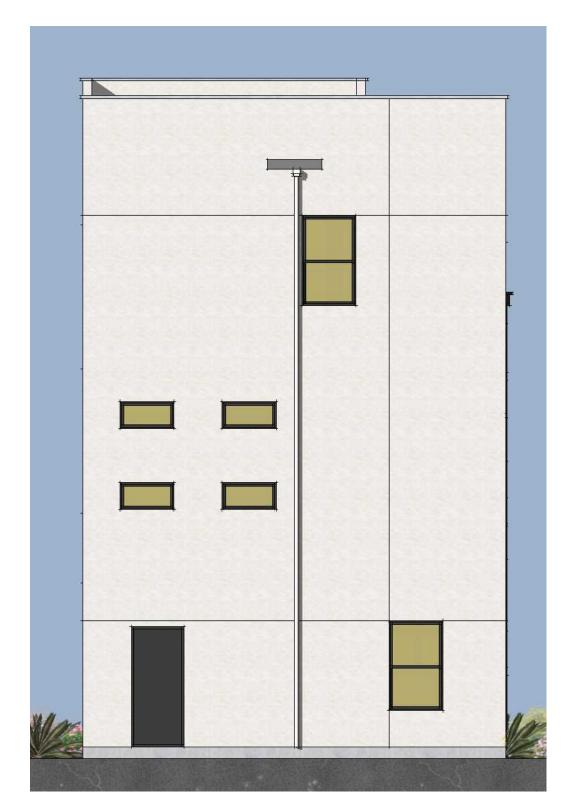
West Sacramento, California

DESIGN

BSBDESIGN.COM

BLACKPINE
communities
Sacramento, CA

elevations Scale: 3/16" = 1'-0"

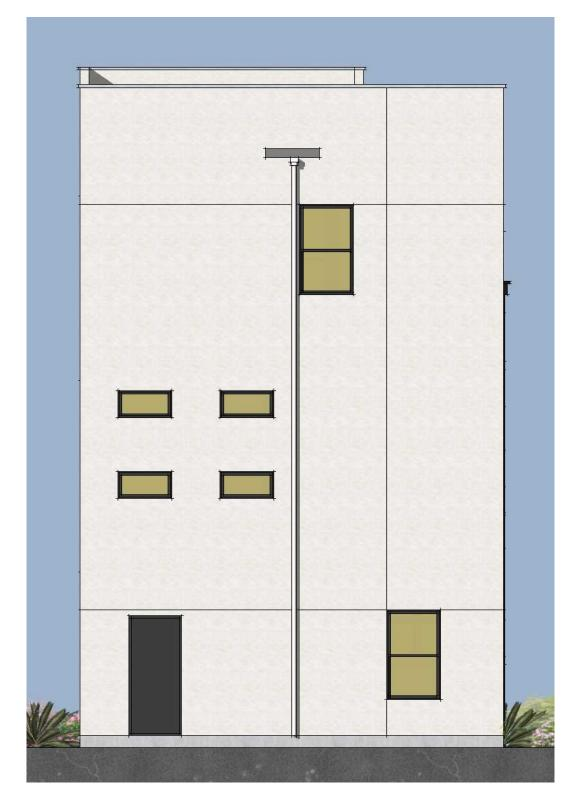


rear



front style B



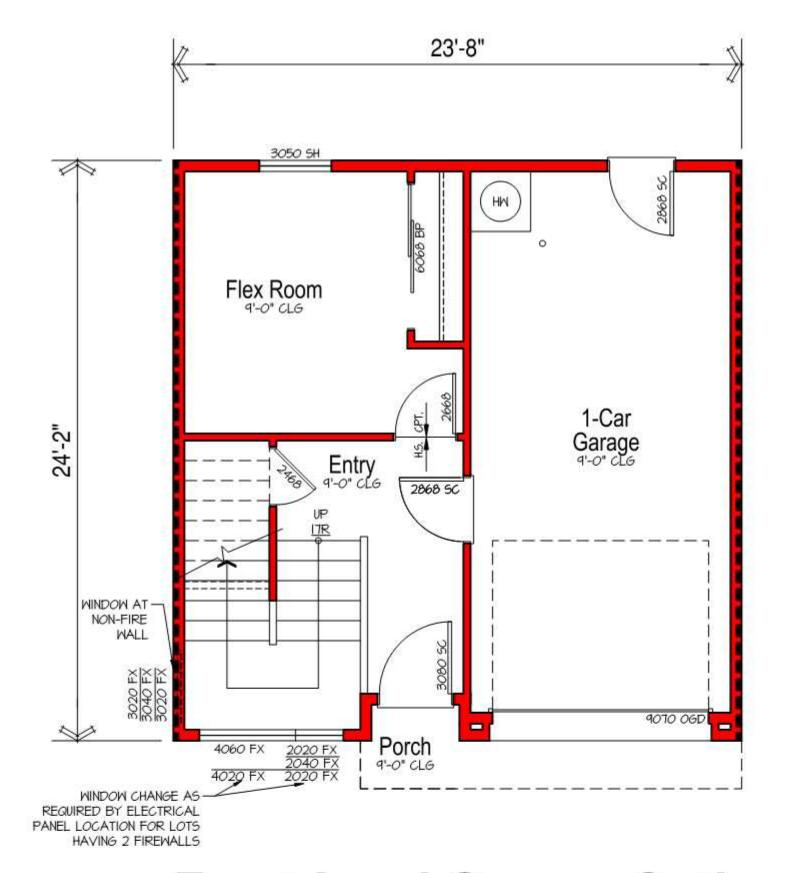


rear

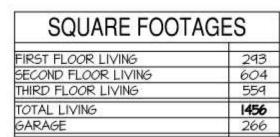


front style A

Plan 1
front load garage option
plan & elevations
Scale: 3/16" = 1'-0" & 1/4" = 1'-0"



Front Load Garage Option Lower Floor Plan



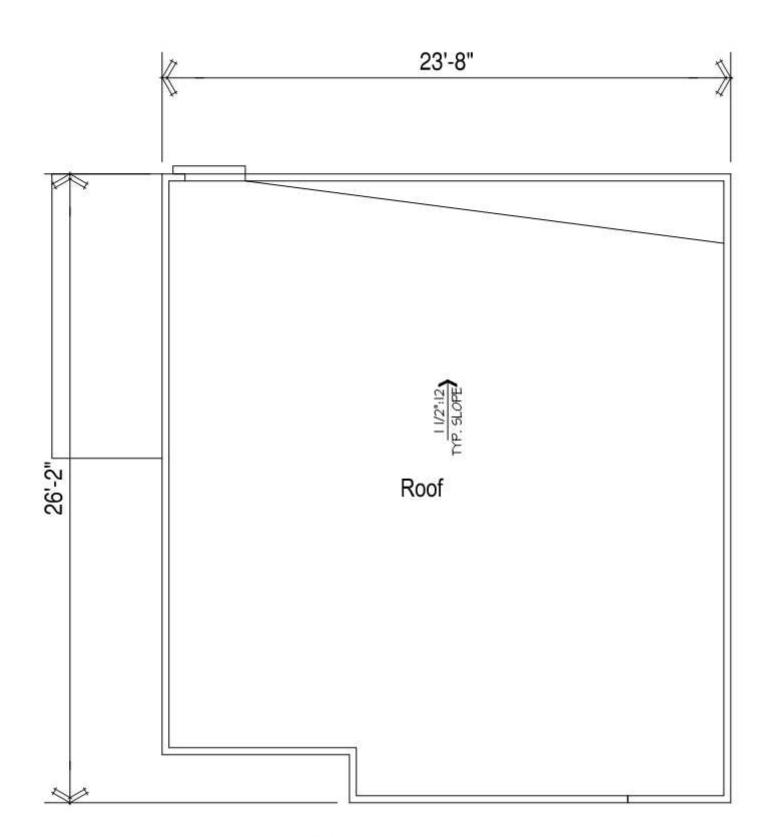
FOUR

AGES

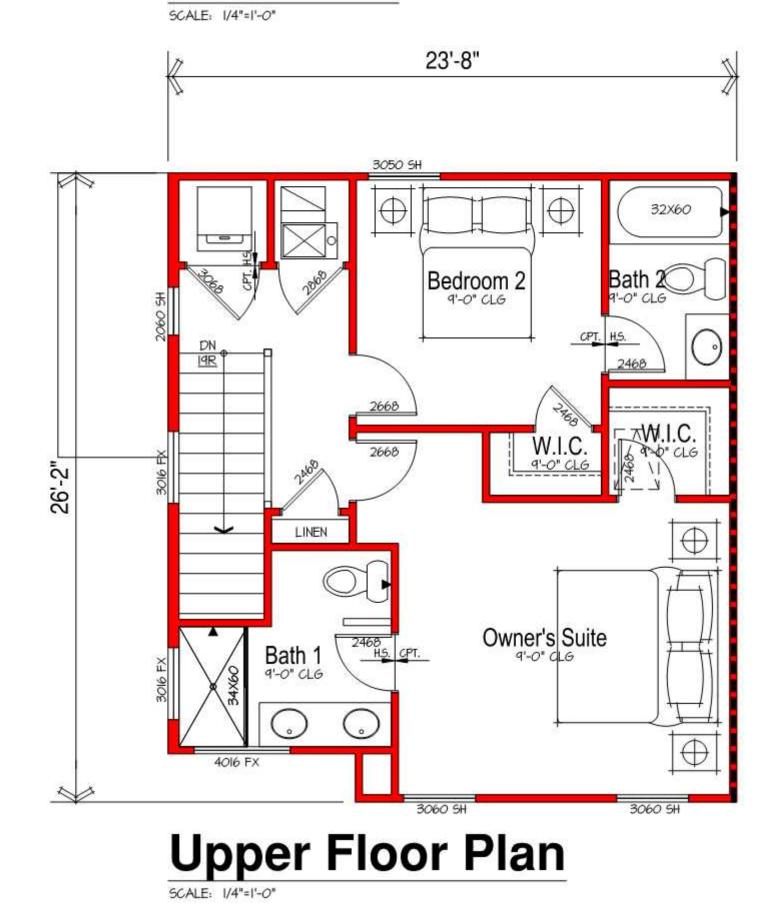
293
604
559
1456
266

West Sacramento, California



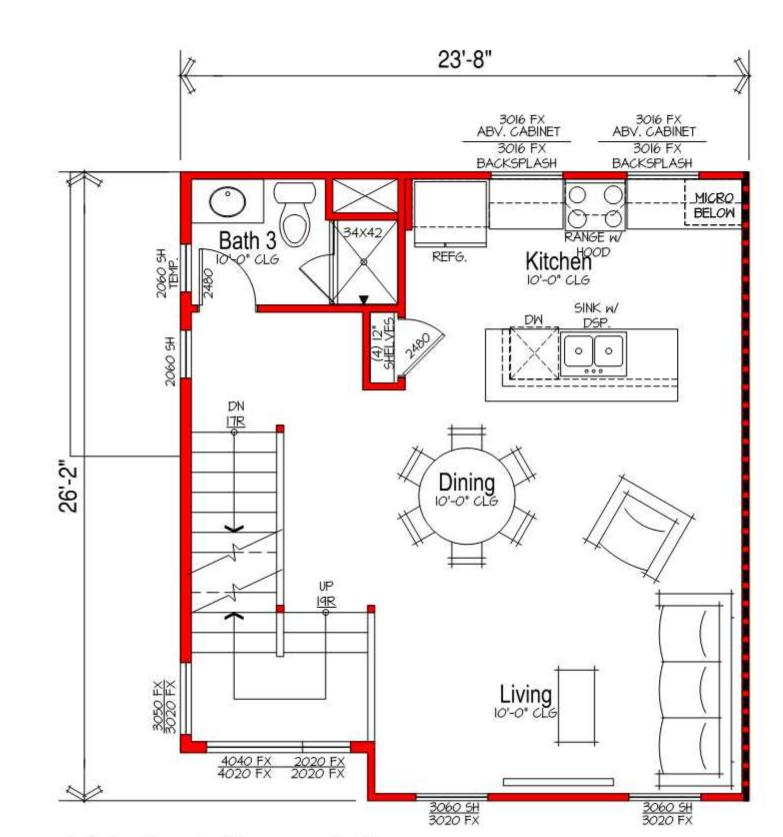


Roof Plan

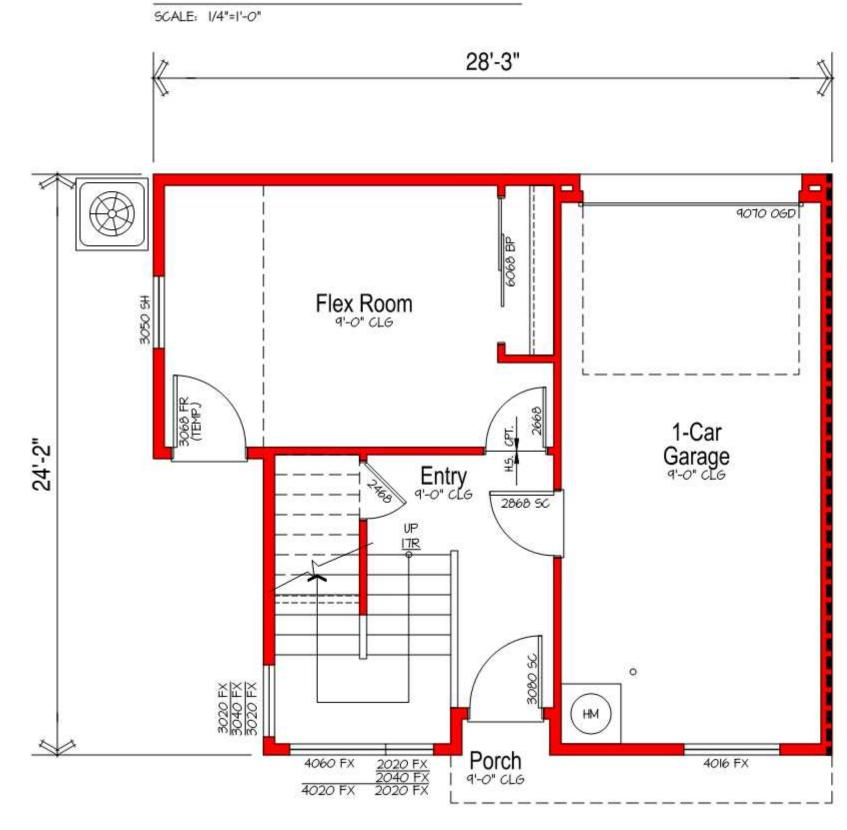


Plan 1E

floor plan Scale: 1/4" = 1'-0"



Main Floor Plan



Lower Floor Plan

SCALE: I/4"=I'-0"

SC

 SQUARE FOOTAGES

 FIRST FLOOR LIVING
 347

 SECOND FLOOR LIVING
 604

 THIRD FLOOR LIVING
 560

 TOTAL LIVING
 1511

 GARAGE
 266

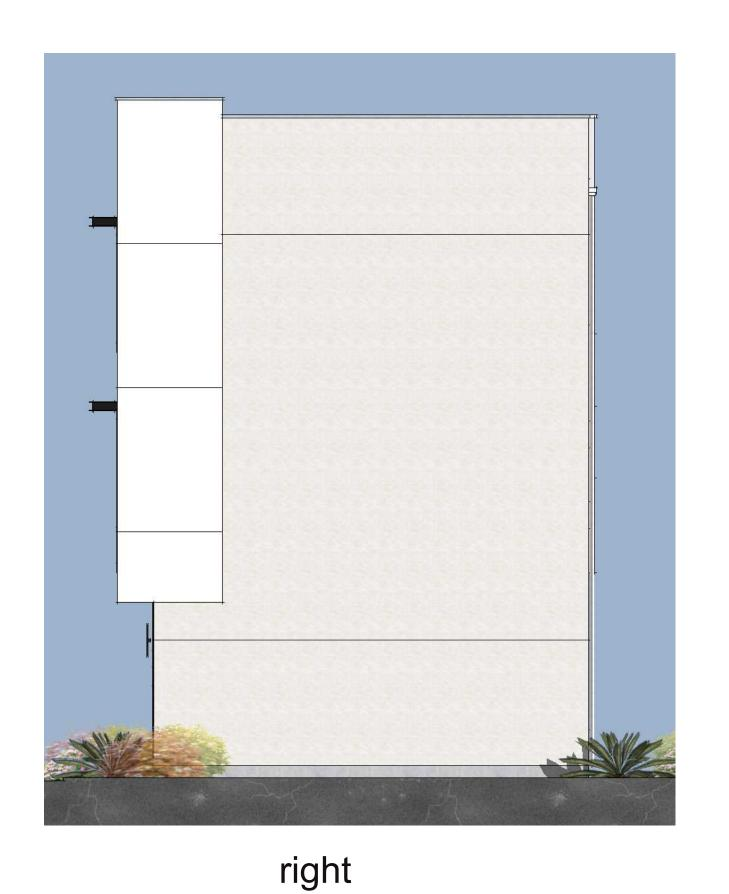
FOUR 40 WEST

West Sacramento, California

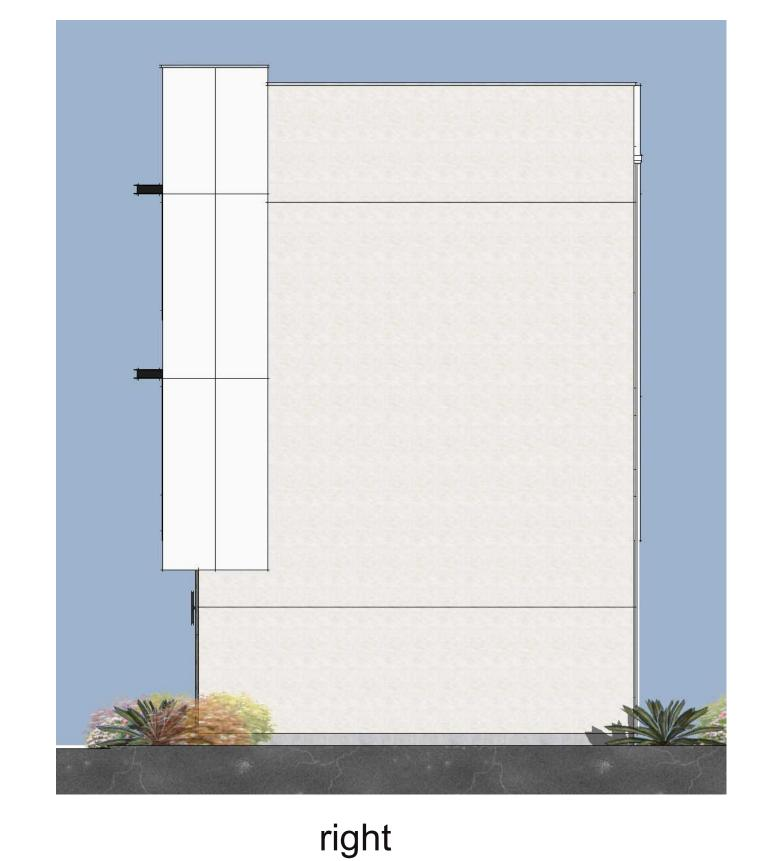


BLACKPINE


communities Sacramento, CA



















style B

Plan 1E
elevations
Scale: 3/16" = 1'-0"

style A

FOUR 40 WEST

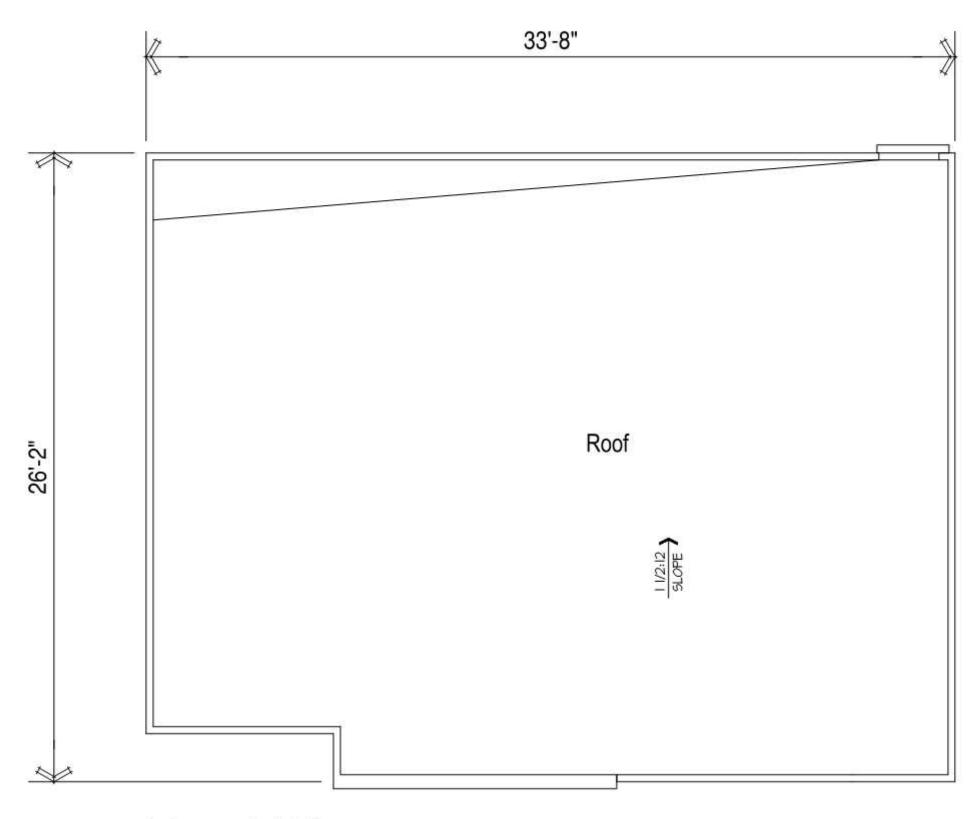
DESIGN

BSBDESIGN.COM

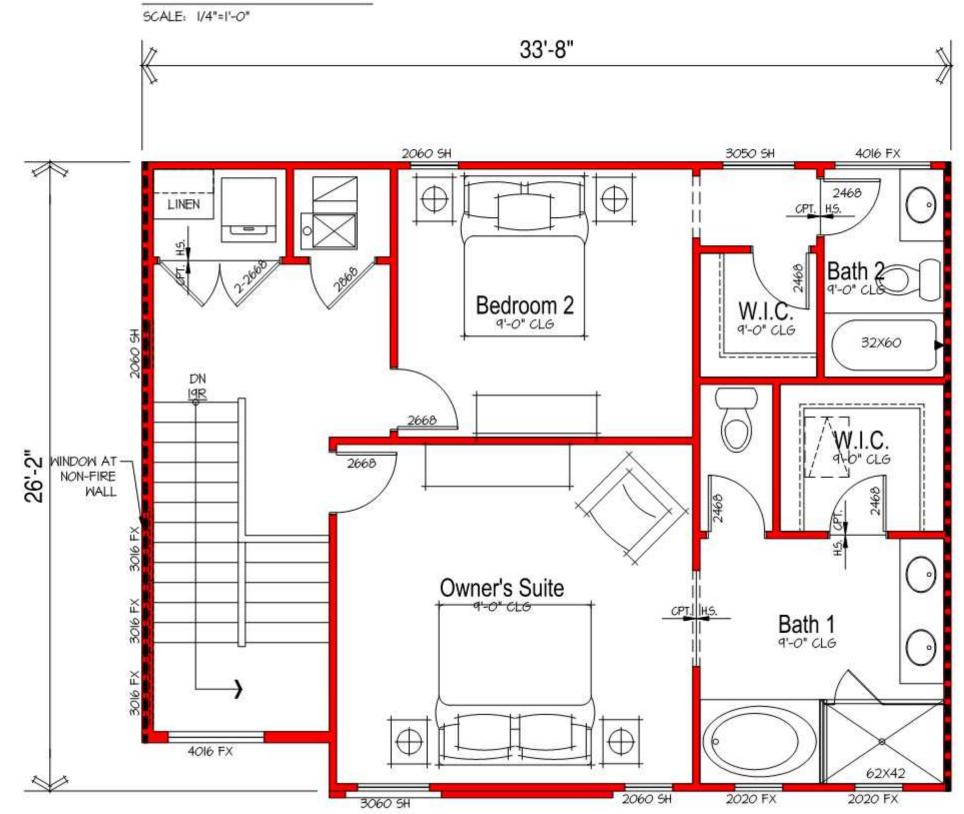
West Sacramento, California







Roof Plan

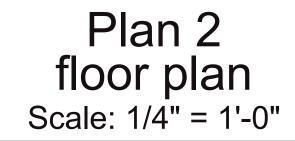


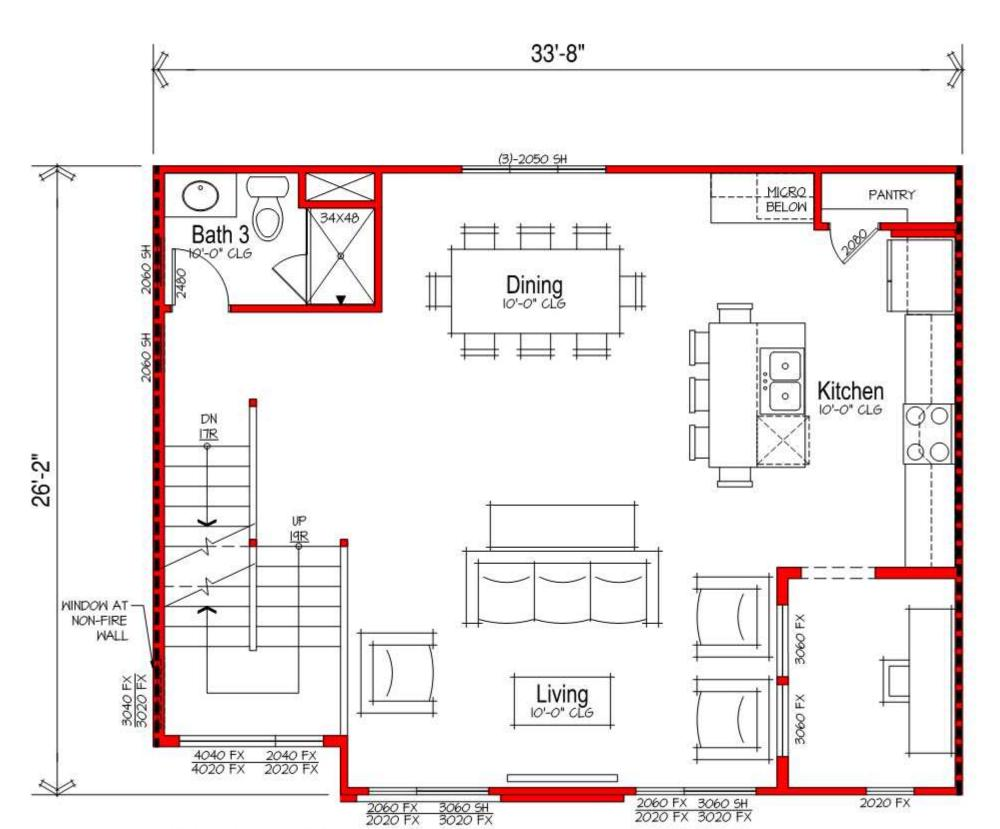
Upper Floor Plan

BLACKPINE

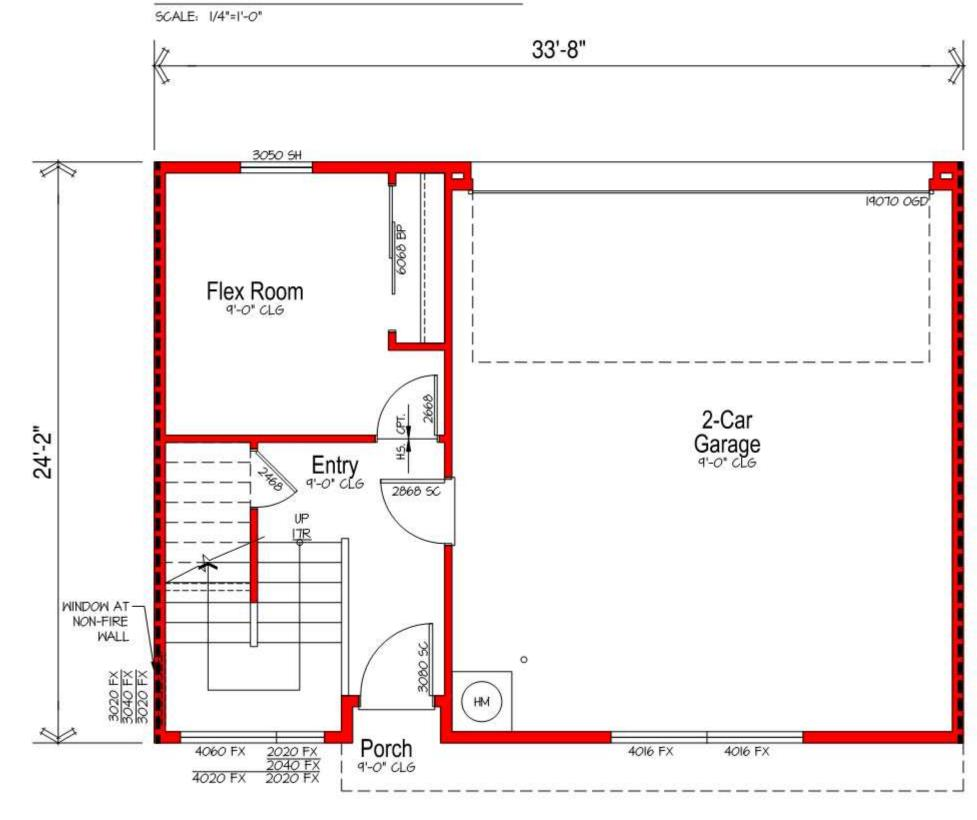
COMMUNITIES

Sacramento, CA





Main Floor Plan



Lower Floor Plan

SCALE: 1/4"=1'-0"


SQUARE FOOTAGE	S
FIRST FLOOR LIVING	293
SECOND FLOOR LIVING	865
THIRD FLOOR LIVING	777
TOTAL LIVING	1935
GARAGE	500
THIRD FLOOR LIVING @ ROOF DECK	783
ROOF DECK	744







BSBDESIGN.COM





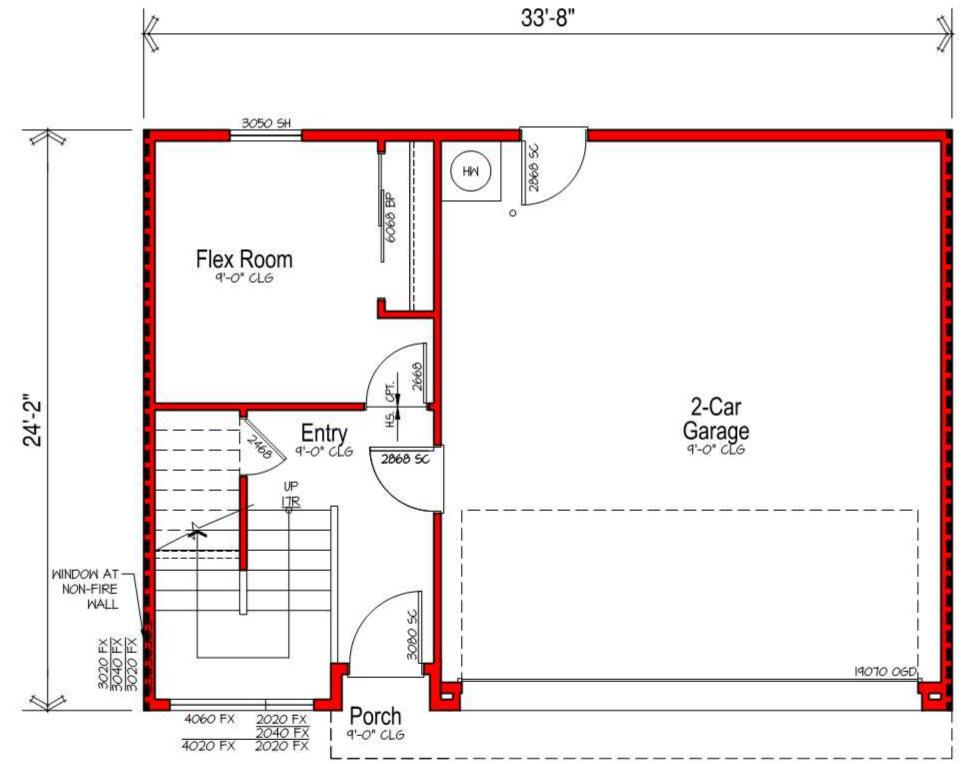
rear



front style B



front style A



Front Load Garage Option
Lower Floor Plan

SCALE: 1/4"=1"-0"

B L A C K P I N E

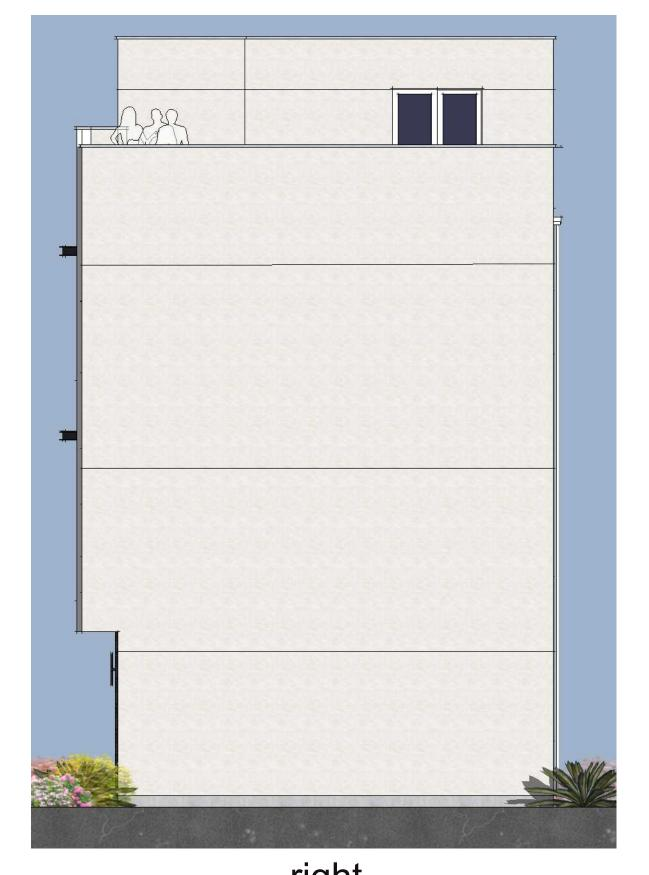
Sacramento, CA


Plan 2 front load garage option Scale: 3/16" = 1'-0" & 1/4" = 1'-0"

FIRST FLOOR LIVING	293
SECOND FLOOR LIVING	865
THIRD FLOOR LIVING	794
TOTAL LIVING	1452
GARAGE	500
THIRD FLOOR LIVING @ ROOF DECK	783
ROOF DECK	744

FOUR 40 Project location











33'-8" Bedroom 2 W.I.C. NON-FIRE WALL Owner's Suite

Roof Deck Option

Roof Deck Option

Upper Floor Plan

SCALE: 1/4"=1'-0"

Roof Plan

33'-8"

Roof Deck

style A

GARAGE 500 THIRD FLOOR LIVING ® ROOF DECK 783 ROOF DECK 744 Plan 2

SQUARE FOOTAGES

roof deck option Scale: 3/16" = 1'-0" & 1/4" = 1'-0"

BLACKPINE COMMUNITIES Sacramento, CA

March 17, 2021 | SF190174.00


A3.4

DESIGN

BSBDESIGN.COM

FOUR

Project location









Bedroom 2 W.I.C. NON-FIRE WALL Owner's Suite

33'-8"

33'-8"

Roof Deck

Roof Deck Option Upper Floor Plan

SCALE: 1/4"=1'-0"

Roof Deck Option

Roof Plan

FOUR

A3.5

DESIGN

BSBDESIGN.COM

Project location

style B

Plan 2
roof deck option

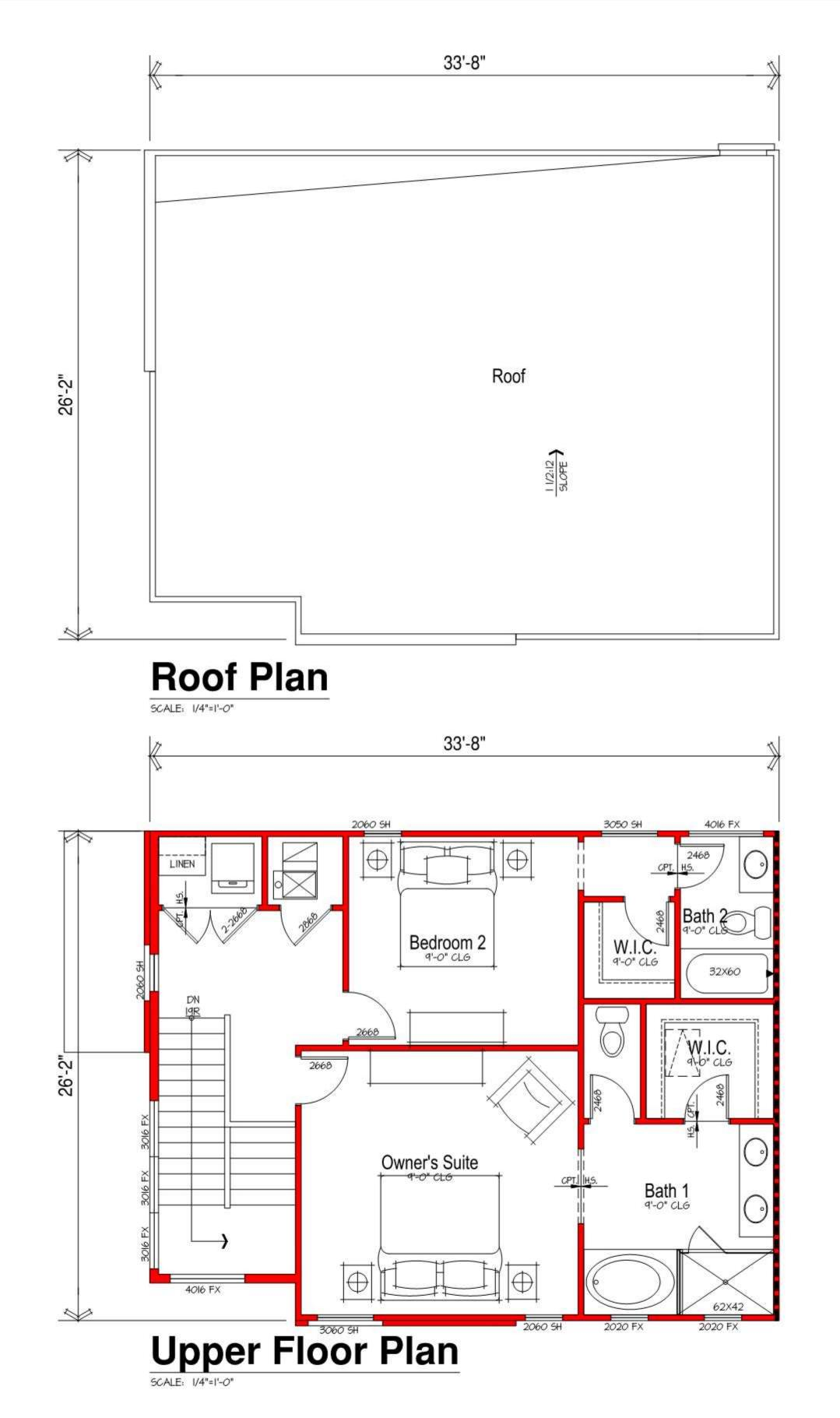
Scale: 3/16" = 1'-0" & 1/4" = 1'-0"

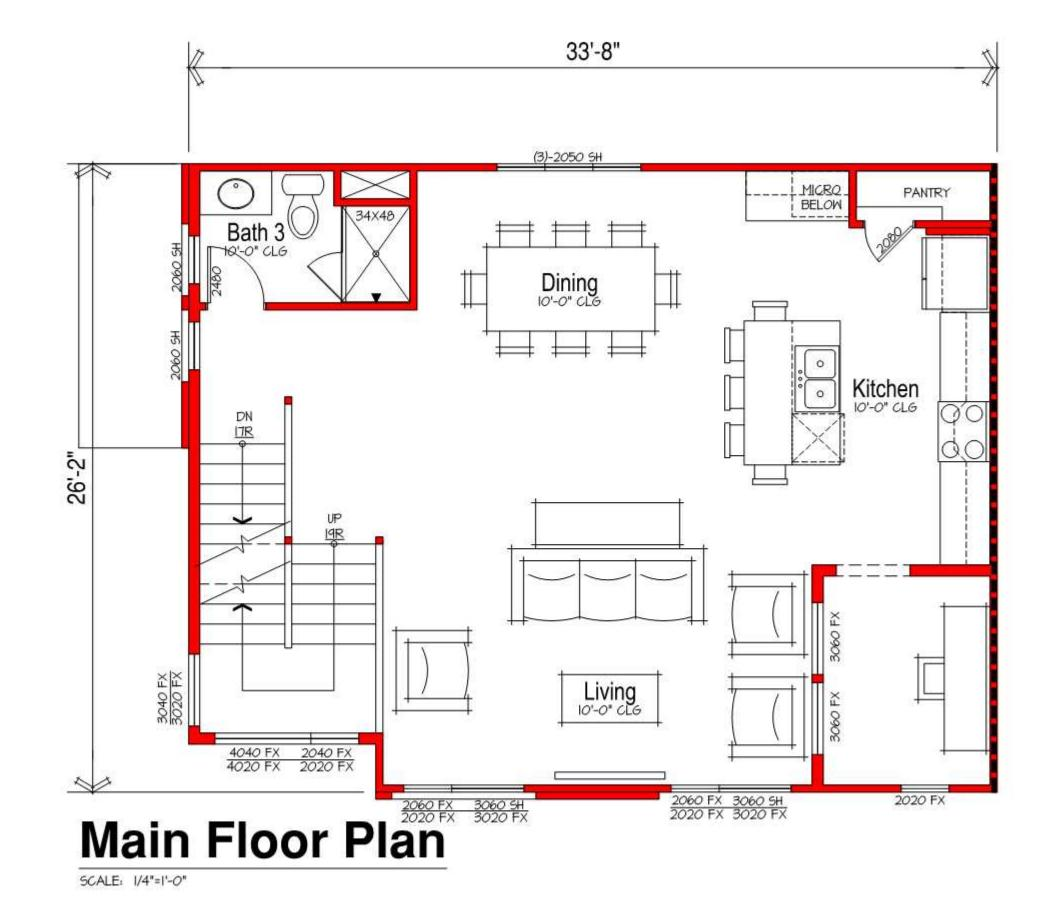
SQUARE FOOTAGES

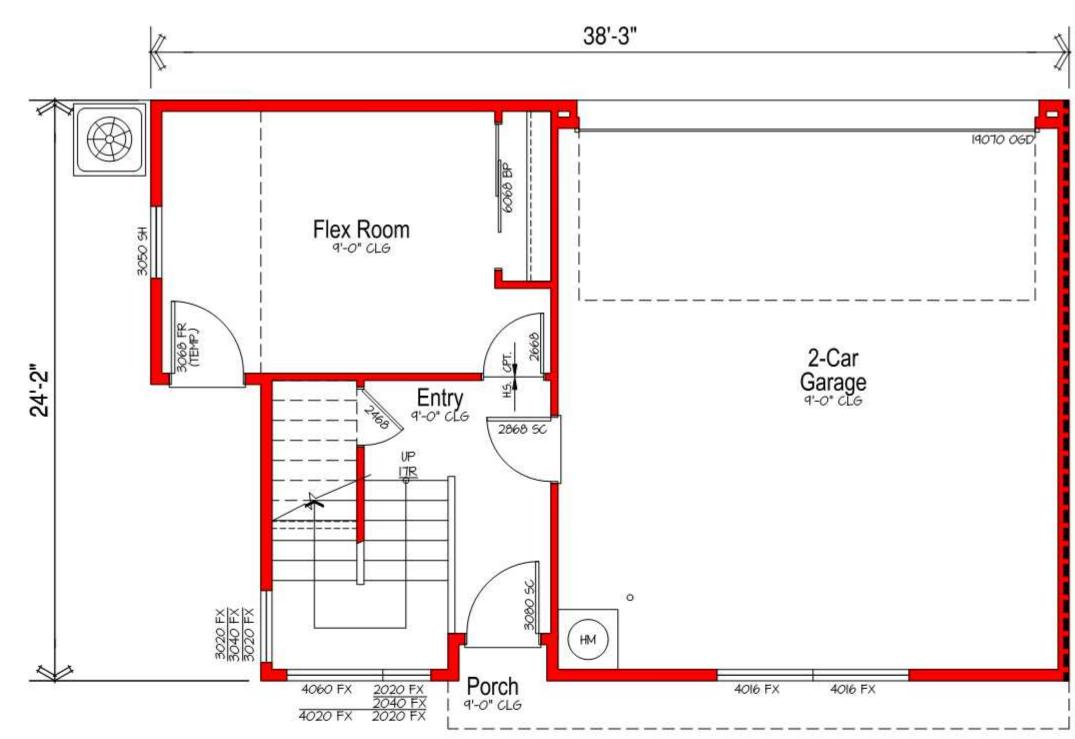
GARAGE
THIRD FLOOR LIVING ® ROOF DECK 783
ROOF DECK 744

BLACKPINE COMMUNITIES Sacramento, CA

March 17, 2021 | SF190174.00









SCALE: 1/4"=1'-0"


SQUARE FOOTAGES

FIRST FLOOR LIVING 347
SECOND FLOOR LIVING 865
THIRD FLOOR LIVING 717
TOTAL LIVING 1989
GARAGE 500
THIRD FLOOR LIVING 8 ROOF DECK 780
ROOF DECK 744

FOUR 40
Project location





Plan 2E floor plan Scale: 1/4" = 1'-0"





rear






rear



left







front

BLACKPINE

communities Sacramento, CA

style B

Plan 2E elevations Scale: 3/16" = 1'-0" style A

FOUR

Project location

BSBDESIGN.COM





rear

rear



TOP OF PARAPET TOP OF PLATE 3RD FLR TOP OF PLATE 2ND FLR TOP OF PLATE 1ST FLR GRADE

Flex Room 2-Car Garage

38'-3"

front style B

front style A

Front Load Garage Option Lower Floor Plan

FIRST FLOOR LIVING	347
SECOND FLOOR LIVING	865
THIRD FLOOR LIVING	794
TOTAL LIVING	2006
GARAGE	500
THIRD FLOOR LIVING @ ROOF DECK	780
ROOF DECK	744

FOUR

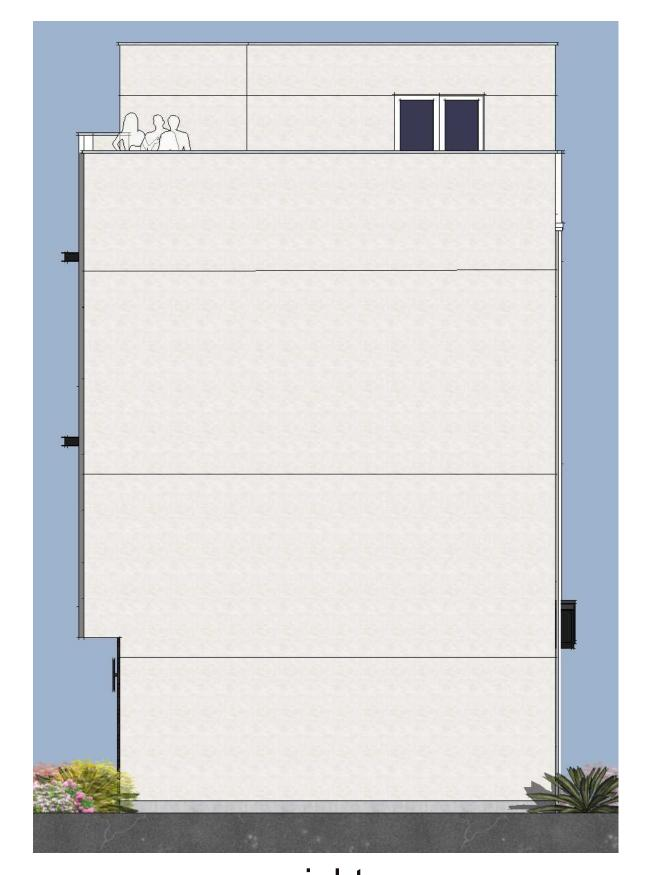
A4.3 **Project location**

DESIGN

BSBDESIGN.COM



Plan 2E front load garage option Scale: 3/16" = 1'-0" & 1/4" = 1'-0"









Roof Plan 33'-8" Bedroom 2 W.I.C. 32X60 Owner's Suite

Roof Deck Option

Roof Deck Option

Upper Floor Plan

SCALE: 1/4"=1'-0"

33'-8"

Roof Deck

style A

GARAGE 500 THIRD FLOOR LIVING ® ROOF DECK 783 ROOF DECK 744 Plan 2E roof deck option Scale: 3/16" = 1'-0" & 1/4" = 1'-0"

SQUARE FOOTAGES

BLACKPINE COMMUNITIES

Sacramento, CA

March 17, 2021 | SF190174.00

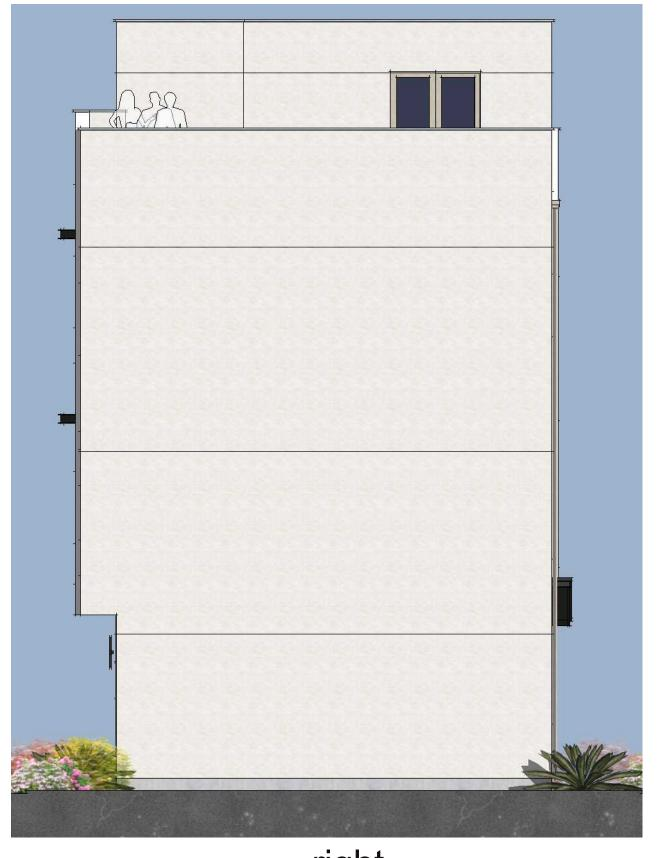
FOUR

Project location

A4.4

DESIGN

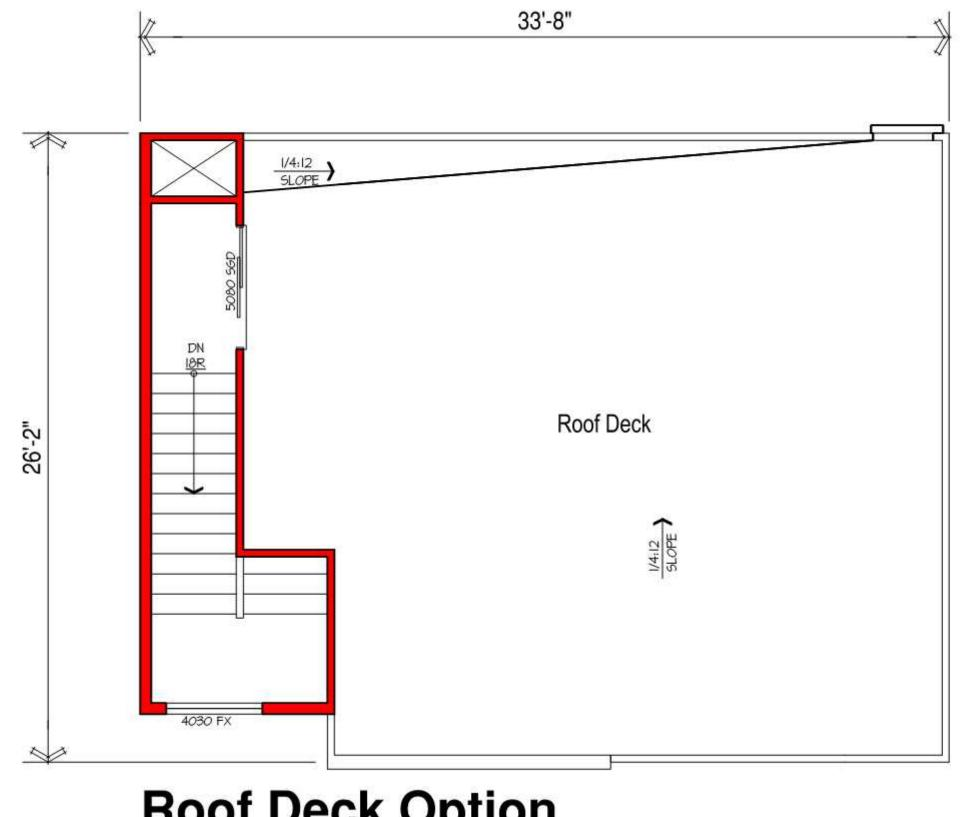
BSBDESIGN.COM



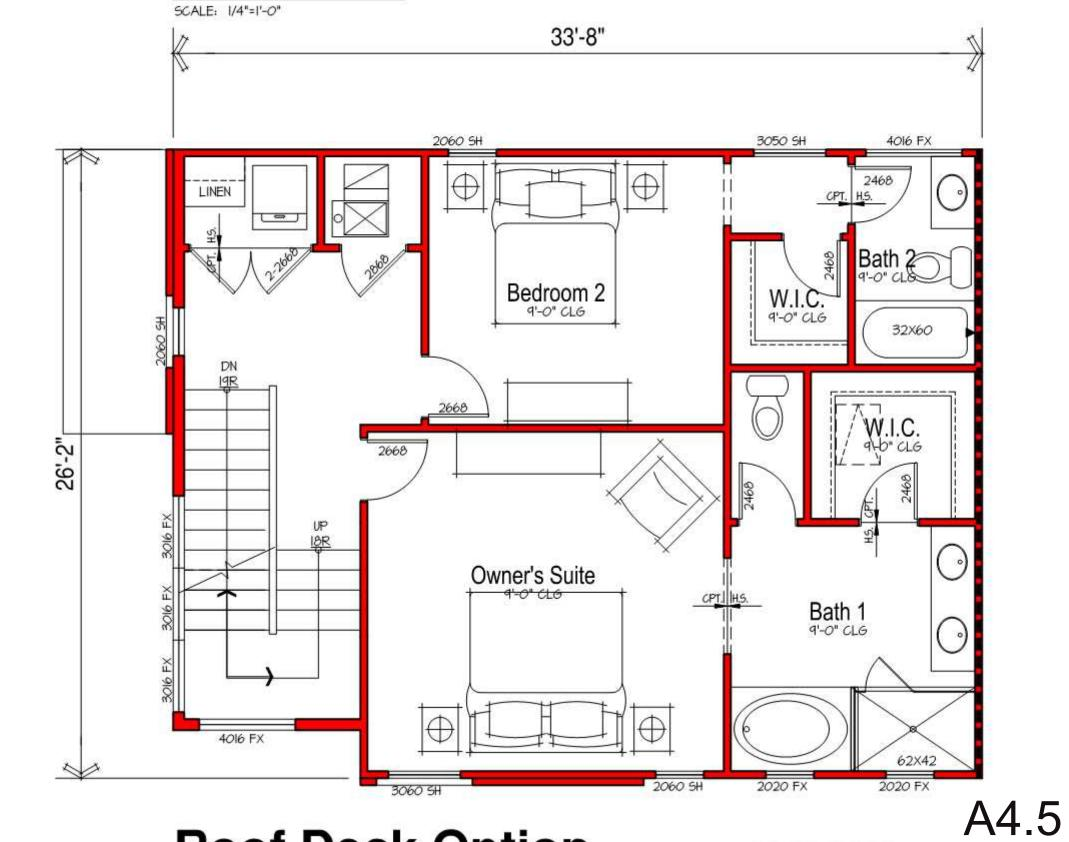








Roof Deck Option Roof Plan



Roof Deck Option
Upper Floor Plan

FOUR 40 WEST

DESIGN

BSBDESIGN.COM

Project location

BLACKPINE
communities
Sacramento, CA

Plan 2E

roof deck option

Scale: 3/16" = 1'-0" & 1/4" = 1'-0"

SQUARE FOOTAGES